

HIGH SPEED EXTERIOR DOOR

WITH HIGH THERMAL INSULATION







# **ADVANTAGES AT A GLANCE**



Opening speed up to 2.0 m/s



Door size up to 6.000 mm x 6.000 mm



Resistance to wind load up to class 5



Contactless protection by means of a light grid



Energy effi cient due to thermally separated profiles



Smooth running due to plastic spiral



RAL color of your choice



Hinged guide rail

# **SPECIAL FEATURES**



# EXTERIOR GATE FOR HIGH FREQUENCIES

Our high-speed spiral doors combine speed with high thermal insulation.

The doors were specially developed for outdoor areas with high frequency requirements. The high-speed spiral door opens significantly faster than a conventional sectional door and is therefore the ideal door system for frequent openings.

The well conceived door leaf guide and the roll-up technology enable fastest opening and closing times. The door leaf is not wound onto a shaft, but is kept at a distance in a space-saving spiral. The door runs quietly and almost wear-free due to the non-contact movement into the spiral.

The sections are available with a micro-profile on the outside and inside in RAL 9006 and optionally in large variety of RAL colours.







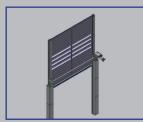
Round spiral



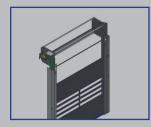
Oval spiral




Low camber



Vertical runner



Height guided deflection



Panels & secions quick exchange due to glass retaining strips

### **TECHNICAL DATA**

- DR2100 microprocessor control with main switch and integrated frequency converter
- 230 V/50Hz, IP54 Drive
- Round spiral fitting for approx. 1,000 mm lintel height
- Oval spiral fitting for approx. 745 mm lintel height
- Low lintel fitting for underground garage doors
- Standard: RAL9006 white aluminum, Painting in RAL colors possible various
- Smooth drive-up into a stable and wear-free plastic spiral due to non-contact winding technology
- Smooth running and durable running due to toothed belt belt transmission
- Track sealing on both sides

#### **SAFETY**

- Access protection by means of all-round cladding
- Passage monitoring by means of light grid
- Emergency opening by reel chain
- Signal lights and traffic light control (optional)

## **OUR FURTHER PRODUCT RANGE**



**SPIRAL DOORS** 



**FOLDING DOORS** 



HORIZONTAL HIGH-SPEED DOORS



VERTIKAL HIGH-SPEED DOORS



**SWING DOORS** 



STRIP CURTAINS



**MACHINE PROTECTION DOORS** 



**SECTIONAL DOORS** 



STEEL / ALUMINUM ROLLER DOORS

#### SCOPE OF APPLICATION





















**INDUSTRY** 

**TRANSPORT** 

**LOGISTICS** 

AUTOMOTIVE M. PROTECTIONS CLEAN ROOM SUPERMARKET

FOOD

**COOLING AREA** 

**ATEX** 

**ITW Industrietore GmbH** 

Adolf-Kolping-Straße 14 73072 Donzdorf Germany

Tel. +49 7162 9129-60 Fax +49 7162 9129-64 info@itw-torsysteme.de www.itw-torsysteme.de

